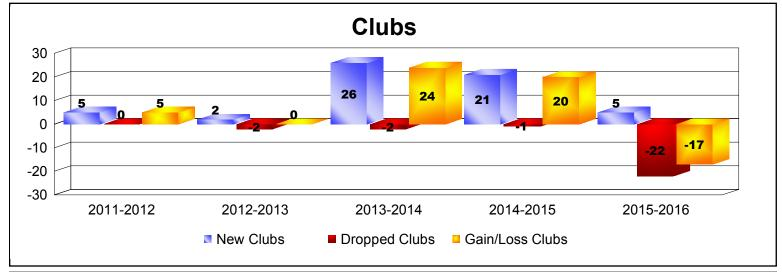
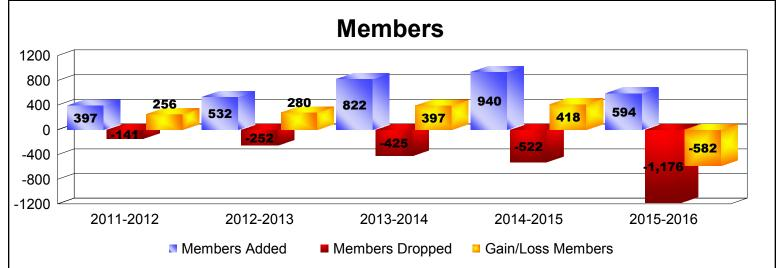
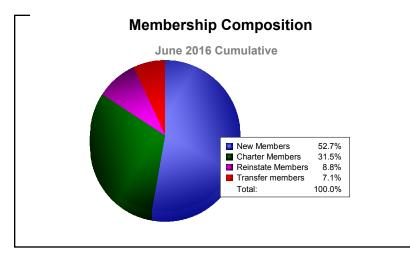
District 305 N2

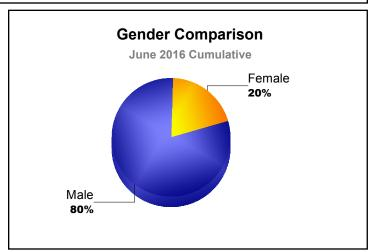
As of June 2016 Cumulative

Year	New Clubs	Dropped Clubs	Gain/ Loss Clubs	New Members	Charter Members	Reinstate Members	Transfer Members	Total Member Added	Total Members Dropped	Gain/ Loss Members
2011-2012	5	0	5	255	113	28	1	397	-141	256
2012-2013	2	-2	0	462	46	14	10	532	-252	280
2013-2014	26	-2	24	195	588	31	8	822	-425	397
2014-2015	21	-1	20	445	471	13	11	940	-522	418
2015-2016	5	-22	-17	313	187	52	42	594	-1176	-582
Average	12	-5	6	334	281	28	14	657	-503	154









MBR0065 Page 1 of 1 9/15/2016 10:47:02AM